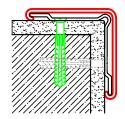
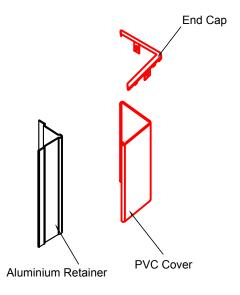


ASBAND INSTALLATION CHART

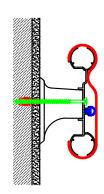
Corner Guard Installation Chart



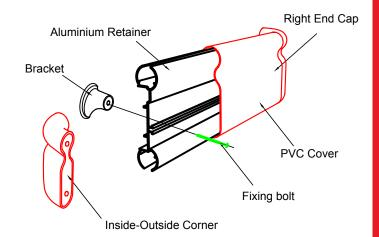
-Fastened with 3,5x40 YSB screw and dowel.
-End cap is fixed with silicone.



Handrail Installation Chart



- -Leveled on the wall as per the pre-drilled mounting holes.
- -Brackets and aluminum retainer are fastened with special screw.
- -Corners and end caps are fixed. -PVC cover is cut and placed onto the aluminum retainer.



Wall Guard Installation Chart

